

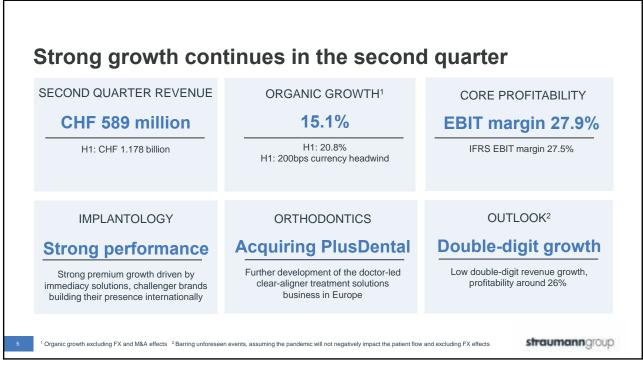
Disclaimer

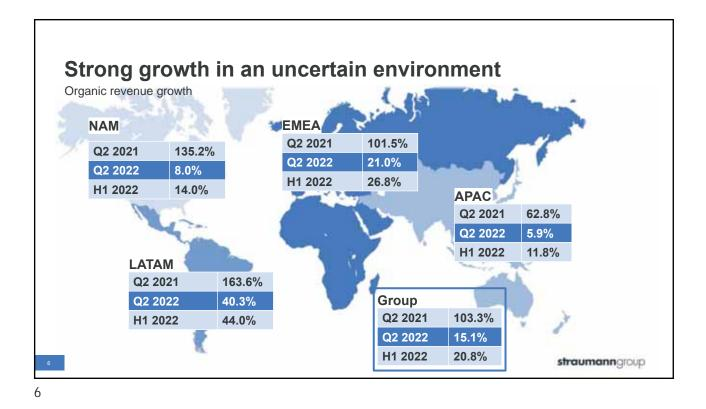
This presentation contains forward-looking statements that reflect the current views of management, and which are subject to known and unknown risks, uncertainties and other factors that may cause actual results, performance or achievements of the Straumann Group to differ materially from those expressed or implied in this presentation. Statements are made on the basis of management's views and assumptions regarding future events and business performance at the time the statements are made. They are subject to risks and uncertainties including, but not confined to, future global economic conditions, pandemics, exchange rates, legal provisions, market conditions, activities by competitors and other factors outside Straumann's control. Should one or more of these risks or uncertainties materialize or should underlying assumptions prove incorrect, actual outcomes may vary materially from those forecasted or expected. Straumann is providing the information in this presentation as of this date and does not undertake any obligation to update any statements contained in it as a result of new information, future events or otherwise. This presentation constitutes neither an offer to sell nor a solicitation to buy any securities.

Highlights	Guillaume Daniellot
Business & regional review	Peter Hackel
Recent achievements & strategy in action	Guillaume Daniellot
Outlook 2022	Guillaume Daniellot
Q&A and upcoming events	Guillaume Daniellot Peter Hackel

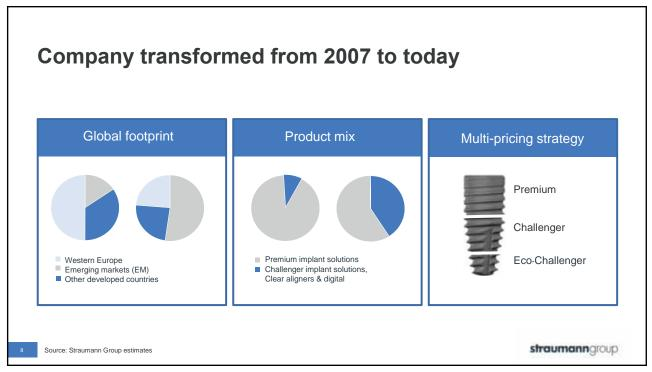


straumanngroup

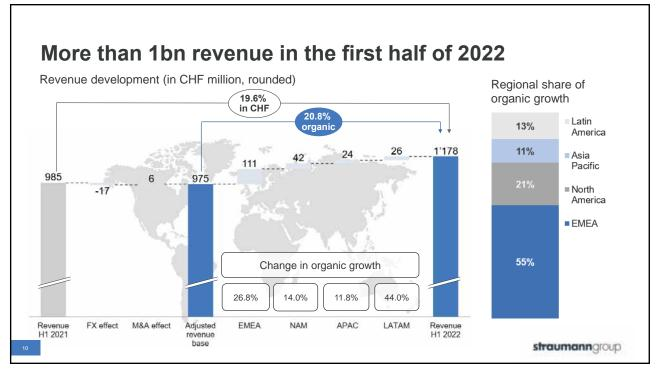


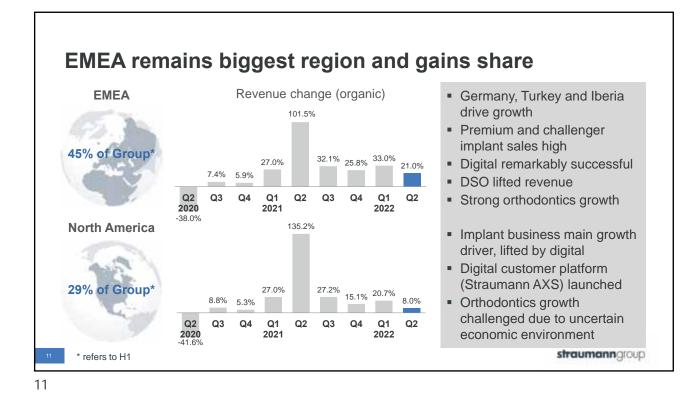


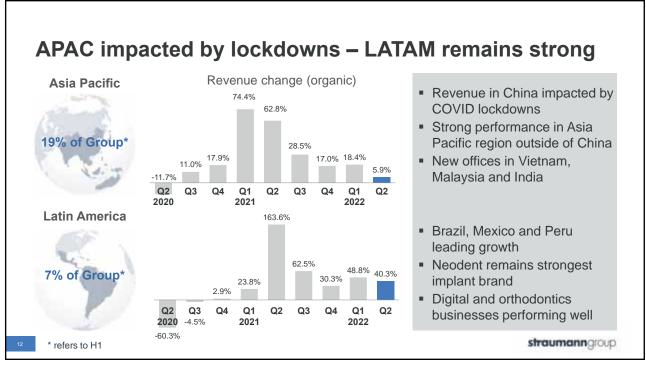












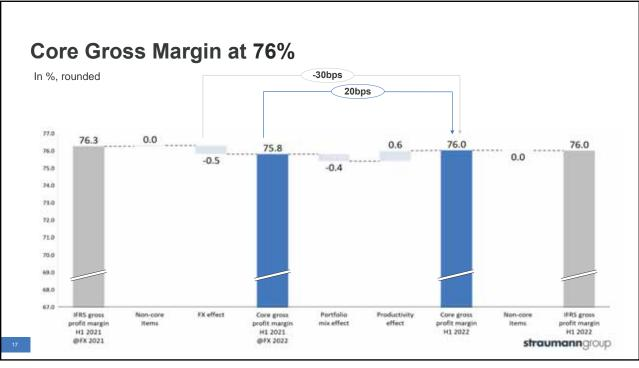


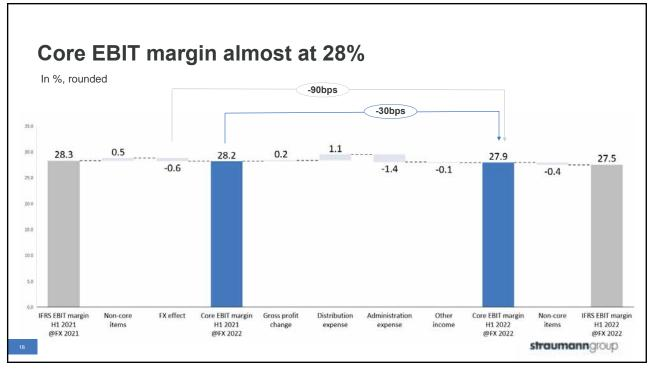
In CHF million, rounded	H1 2022	% of revenue	Margin change	Change in %	Comments
Revenue	1'178.3		0	19.6%	
COGS	(282.6)	24.0%		20.8%	
GROSS PROFIT	895.7	76.0%	20bps	19.2%	FX headwind -50bps
Operating expenses	(566.6)	48.1%		21.2%	
EBIT	329.1	27.9%	(30bps)	15.9%	FX headwind -60bps
Financial result	(6.6)	0.6%		(52.6%)	
Associates	(1.6)	0.1%		43.3%	
Income tax	(51.9)	4.4%		14.7%	
NET PROFIT	269.0	22.8%	(30bps)	18.3%	FX headwind -110bps
Basic EPS	1.69			19.1%	

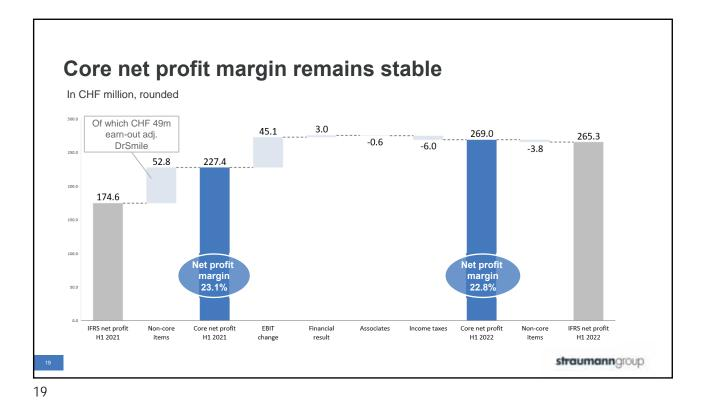
n CHF million, rounded	H1 2022	% of revenue	Margin change	Change in %	Comments
Revenue	1'178.3			19.6%	
COGS	(282.7)	24.0%		20.8%	
GROSS PROFIT	895.7	76.0%	(30bps)	19.2%	FX headwind -50bps
Operating expenses	(571.8)	48.7%		20.9%	
BIT	323.9	27.5%	(80bps)	16.3%	FX headwind -70bps
Financial result	(6.6)	0.6%		(88.7%)	
Associates	(1.6)	0.1%		57.8%	
ncome tax	(50.4)	4.3%		13.6%	
NET PROFIT	265.3	22.5%	480bps	51.9%	FX headwind -70bps
Basic EPS	1.67			53.3%	

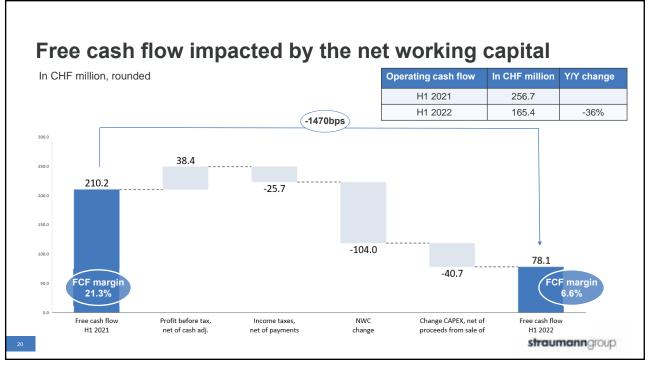
view: core res						
	ults r	ecor	nciliation			
		0001				
	IFRS	PPA			CORE	CORE
(in CHF 1 000)	H1 2022	amortization	Impairments Restructuring	Other	H1 2022	H1 2021
Revenue	1 178 339				1 178 339	985 487
Cost of goods sold	(282 677)	67			(282 609)	(233 837)
Gross profit	895 663	67			895 730	751 650
Other income	1 702				1 702	2 379
Distribution expense	(213 576)	3 469			(210 108)	(186 214)
Administrative expense	(359 893)	1 674			(358 219)	(283 854)
Operating profit	323 896	5 210			329 105	283 962
Finance income	61 039				61 039	54 306
Finance expense	(67 668)				(67 668)	(63 935)
Gain on consolidation of former associates	0					
Share of result of associates	(1 578)				(1 578)	(1 000)
Profit before income tax	315 689	5 210			320 898	273 333
Income tax expense	(50 423)	(1 444)			(51 867)	(45 892)
NET PROFIT	265 266	3 766			269 032	227 441
Attributable to:						
Shareholders of the parent company	265 403	3 713			269 116	225 547
Non-controlling interests	(137)	53			(84)	1 893
Basic earnings per share (in CHF)	1.67				1.69	1.42
Diluted earnings per share (in CHF)	1.66				1.69	1.41
Operating profit	323 896	5 210			329 105	283 962
Depreciation & amortization	57 826	(5 210)			52 616	48 610
EBITDA	381 721	(0 210)			381 721	332 571

straumanngroup









Continuing to invest in our production sites



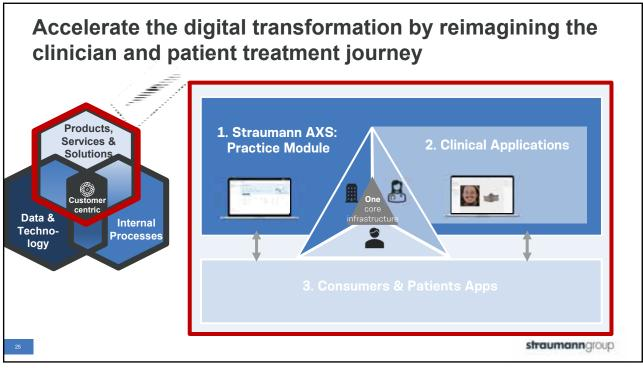


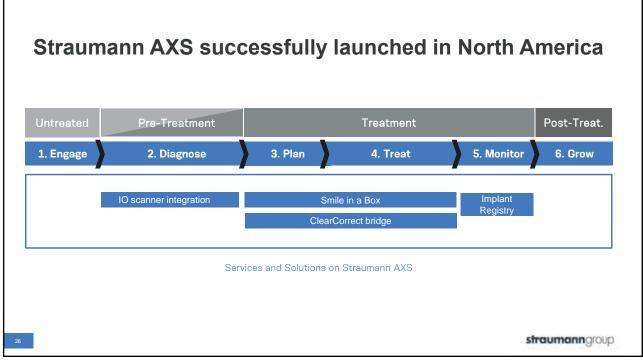
Premium immediacy portfolio performing at full speed

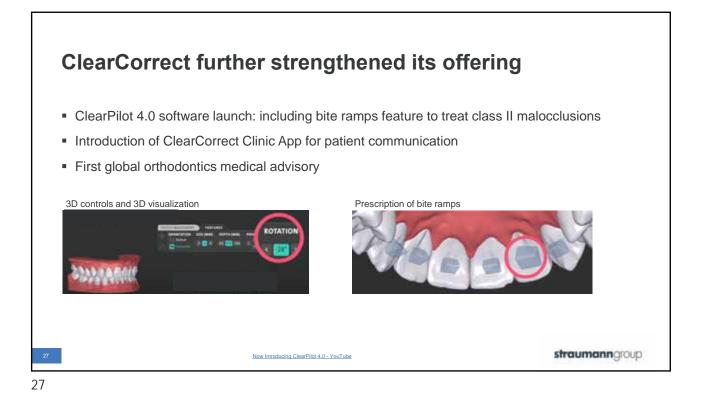
- Patient and clinician demand for short time to teeth and immediacy solutions remains strong
- Comprehensive Straumann portfolio of immediacy solutions increases addressable market as we are tapping into the edentulous segment
- Immediacy solutions are the entry point for new customers who then continue to adopt the full Straumann product portfolio



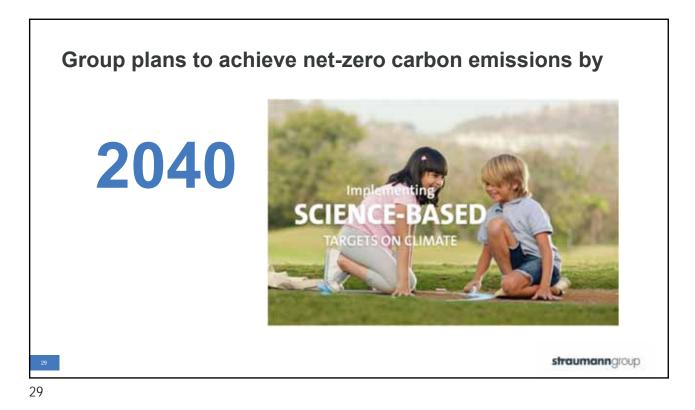












Peter Hackel, CFO, decides to leave after 8 years of service



- Peter Hackel leaving Straumann Group by January 2023
- Significant achievements over the past eight years
- Successfully supported the growth journey and tackled financial challenges such as COVID
- Strong ambassador for Straumann's culture and sustainability
- The search for a new CFO is under way

straumanngroup







Calendar of upcoming events

2022	Event	Location	
7 September	J.P. Morgan CEO Call 2022	Virtual	
8 September	UBS Best of Switzerland Conference	Wolfsberg, Switzerland	
12 - 13 September	BofA Roadshow North America	Miami, New York	
15 September	BofA Global Health Conference	London	
2 November	Third-quarter results		
4 November	ZKB Equity Conference	Zurich	
8 - 10 November	- 10 November J.P. Morgan Roadshow North America		
16 November	CS Equity Forum Switzerland	Zurich	
9 December	Mirabaud Roadshow	Geneva	

straumanngroup

